

Parkrose Bifolds

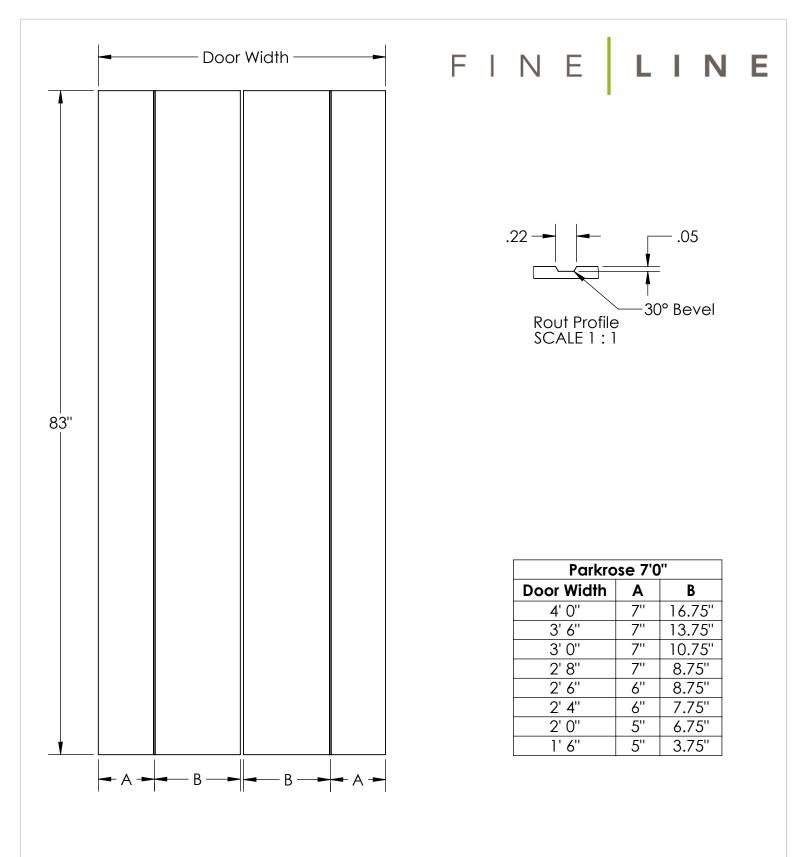
Fineline

Notes:

- 1. Dimensions are to Centerline of Rout Profile
- Line symmetry tolerance ± 1/32"
 Groove Depth ± .020



A04-00031 01/16/17

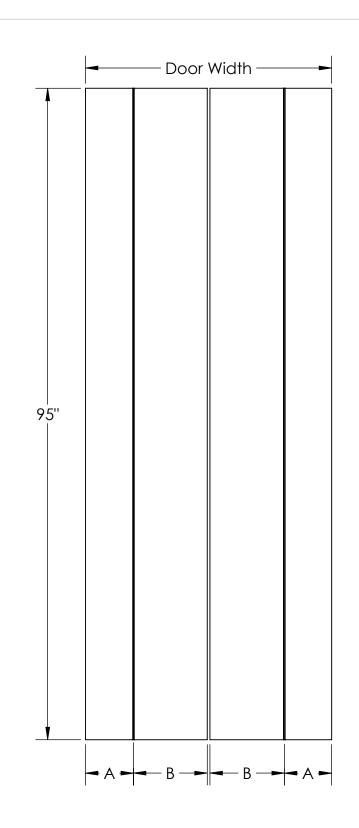


Notes:

- 1. Dimensions are to Centerline of Rout Profile
- Line symmetry tolerance ± 1/32"
 Groove Depth ± .020

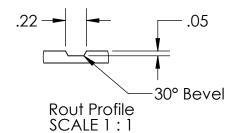


Parkrose Bifolds Fineline



Parkrose Bifolds Fineline

FINE LINE



Parkrose 8'0"		
Door Width	Α	В
4' 0''	7"	16.75"
3' 6"	7"	13.75"
3' 0''	7"	10.75"
2' 8"	7"	8.75"
2' 6"	6''	8.75"
2' 4''	6"	7.75"
2' 0''	5''	6.75"
1' 6"	5"	3.75"

Notes:

- 1. Dimensions are to Centerline of Rout Profile
- 2. Line symmetry tolerance $\pm 1/32''$ 3. Groove Depth $\pm .020$



A04-00031 01/16/17