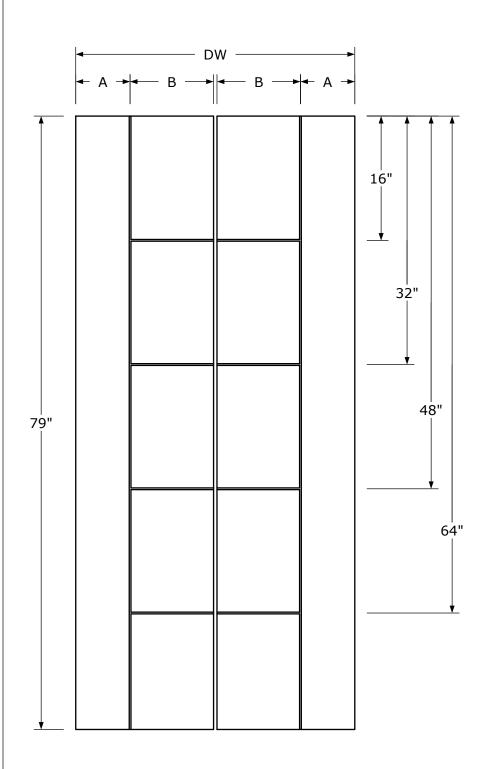
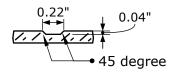
## FINE LINE



Route Profile SCALE 1:1



Robson Bifold 6'8"		
DW	А	В
4-0	7.0	16.75
3-6	7.0	13.75
3-0	7.0	10.75
2-8	7.0	8.75
2-6	6.0	8.75
2-4	6.0	7.75
2-0	5.0	6.75
1-6	5.0	3.75

Notes:

1. Dimensions are to Centerline

of Route Profile

2. Line symmetry tolerance ± 3/16"

3. Groove Depth ± .01"



Fineline

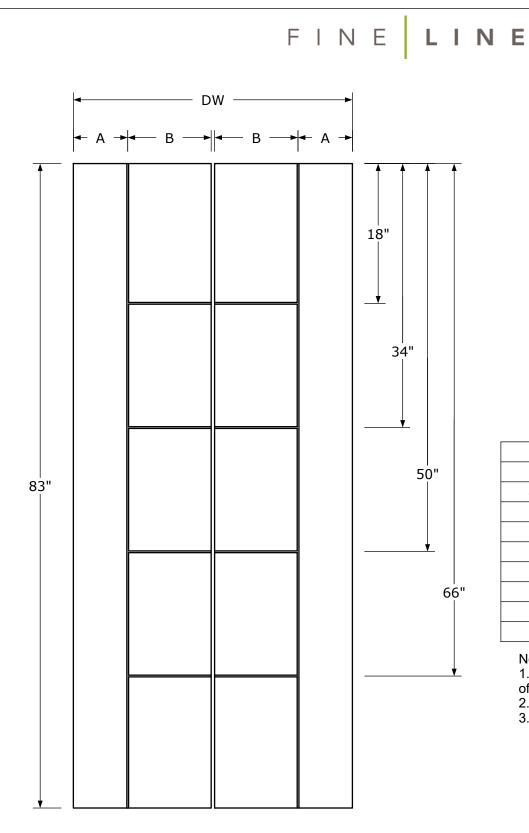




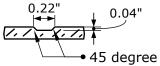
DIMENSIONS ARE IN: Inches DOOR TOLERANCES WIDTH (FULL WIDTH): ± 1/16 WIDTH (PREFIT): ± 1/32 HEIGHT: ± 1/16 SQUARE: ± 1/8

THE INFORMATION CONTAINED IN THIS DRAWING IS THE SOLE PROPERTY OF Lynden Door, Inc. ANY REPRODUCTION IN PART OR AS A WHOLE WITHOUT THE WRITTEN PERMISSION OF Lynden Door, Inc. IS PROHIBITED

2/3/25



Route Profile SCALE 1:1



Sales and Marketing Drawings External Distribution Approved

Robson Bifold 7'0"		
A	В	
7.0	16.75	
7.0	13.75	
7.0	10.75	
7.0	8.75	
6.0	8.75	
6.0	7.75	
5.0	6.75	
5.0	3.75	
	A 7.0 7.0 7.0 6.0 6.0 5.0	

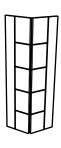
Notes:

1. Dimensions are to Centerline

of Route Profile

2. Line symmetry tolerance ± 3/16"

3. Groove Depth ± .01"



DIMENSIONS ARE IN: Inches DOOR TOLERANCES WIDTH (FULL WIDTH): ± 1/16 WIDTH (PREFIT): ± 1/32 HEIGHT: ± 1/16 SQUARE: ± 1/8

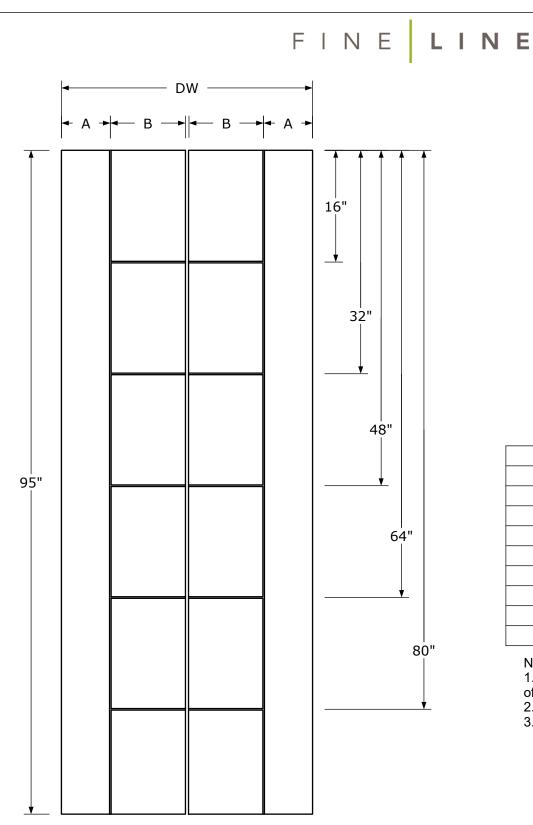
THE INFORMATION CONTAINED IN THIS DRAWING IS THE SOLE PROPERTY OF Lynden Door, Inc. ANY REPRODUCTION IN PART OR AS A WHOLE WITHOUT THE WRITTEN PERMISSION OF Lynden Door, Inc. IS PROHIBITED

2/3/25

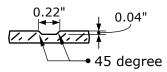


Fineline





Route Profile SCALE 1:1



Sales and Marketing Drawings External Distribution Approved

Robson Bifold 8'0"		
DW	А	В
4-0	7.0	16.75
3-6	7.0	13.75
3-0	7.0	10.75
2-8	7.0	8.75
2-6	6.0	8.75
2-4	6.0	7.75
2-0	5.0	6.75
1-6	5.0	3.75


Notes:

1. Dimensions are to Centerline

of Route Profile

2. Line symmetry tolerance ± 3/16"

3. Groove Depth ± .01"



DIMENSIONS ARE IN: Inches DOOR TOLERANCES WIDTH (FULL WIDTH): ± 1/16 WIDTH (PREFIT): ± 1/32 HEIGHT: ± 1/16 SQUARE: ± 1/8

THE INFORMATION CONTAINED IN THIS DRAWING IS THE SOLE PROPERTY OF Lynden Door, Inc. ANY REPRODUCTION IN PART OR AS A WHOLE WITHOUT THE WRITTEN PERMISSION OF Lynden Door, Inc. IS PROHIBITED

Fineline

**Robson Bifold**